Statistical Report No. 6

STATISTICS RELATING TO THE SECURITY SITUATION

1st April 2005 - 31st March 2006

A National Statistics Publication

Released 9th May 2006



6. Statistics Relating to the Security Situation

Summary	
Figure 6.1	Deaths Due to the Security Situation 1996/97 – 2005/06
Table 6.2	Deaths Due to the Security Situation 1996/97 – 2005/06
Figure 6.3	Shooting and Bombing Incidents 1996/97 – 2005/06
Table 6.4	Security-Related Incidents 1996/97 – 2005/06
Figure 6.5	Casualties as a Result of Paramilitary-style Shootings 1996/97 – 2005/06
Figure 6.6	Casualties as a Result of Paramilitary-style Assaults 1996/97 – 2005/06
Table 6.7	Casualties as a Result of Paramilitary-style Attacks 1996/97 – 2005/06
Table 6.8	Firearms, Ammunition and Explosives Finds 1996/97 – 2005/06
Table 6.9	Persons Charged with Terrorist and Serious Public Order Offences 1996/97 – 2005/06
Table 6.10	Parade Statistics 2005/06

A National Statistics Publication

National Statistics are produced to high professional standards set out in the National Statistics Code of Practice. They undergo regular quality assurance reviews to ensure they meet customer needs. They are produced free from any political interference.

6. Statistics Relating to the Security Situation

Summary

Deaths due to the Security Situation

• During 2005/06 there were six security related deaths, two more than in the previous year.

Security-Related Incidents

- The number of shooting incidents decreased by 6.6% from 167 in 2004/05 to 156 in 2005/06.
- There was a 68.8% increase in the number of bombing incidents over the same period (from 48 in 2004/05 to 81 in 2005/06).
- There was 1 incendiary incident during 2005/06. This was substantially lower than in the previous year (29 incidents).

Paramilitary-style Attacks

- During 2005/06 there were 152 casualties as a result of paramilitary-style attacks (i.e. both shootings and assaults), 57 fewer than in the previous year.
- Paramilitary-style **shootings** accounted for 76 casualties, 70 (92.1%) of which were attributed to loyalists and 6 (7.9%) to republicans.
- Paramilitary-style **assaults** accounted for the remaining 76 victims with three-quarters of such casualties attributed to loyalists and one quarter attributed to republicans.
- In comparison with the previous year, the number of casualties of paramilitary-style shootings decreased by 17 (18.3%) and the number of casualties of paramilitary-style assaults decreased by 40 (34.5%).

Firearms, Ammunition and Explosives Finds

 There were 365 firearms and 112,748 rounds of ammunition found during 2005/06. In addition, 35.0kg of explosives were recovered during the year.

Persons Charged with Terrorist and Serious Public Order Offences

• A total of 322 persons were charged with such offences during 2005/06 compared with 242 during 2004/05.

Parade Statistics

- In total, there were 2,970 parades during 2005/06. Loyalist parades accounted for 2,336 (78.7%) of these while nationalist parades accounted for 123 (4.1%).
- Forty-two parades (1.4%) were re-routed during the year and conditions were imposed on a further 99 (3.3%).
- There were 32 parades (1.1%) at which disorder occurred.

50 44 45 40 Number of Deaths 33 35 30 25 18 17 20 15 14 15 7 10 6 1996/97 1997/98 1998/99 1999/00 2000/01 2001/02 2002/03 2003/04 2004/05 2005/06

Figure 6.1: Deaths Due to the Security Situation 1996/97 – 2005/06

Table 6.2: Deaths Due to the Security Situation 1996/97 - 2005/06

		Police				
	Police	Reserve	Army	UDR/RIR ¹	Civilian	Totals
1996/97	0	0	2	0	12	14
1997/98	3	1	0	0	29	33
1998/99	1	0	1	0	42	44
1999/00	0	0	0	0	7	7
2000/01	0	0	0	0	18	18
2001/02	0	0	0	0	17	17
2002/03	0	0	0	0	15	15
2003/04	0	0	0	0	7	7
2004/05	0	0	0	0	4	4
2005/06	0	0	0	0	6	6

¹ Figures include Royal Irish Regiment (Home Service Battalions).

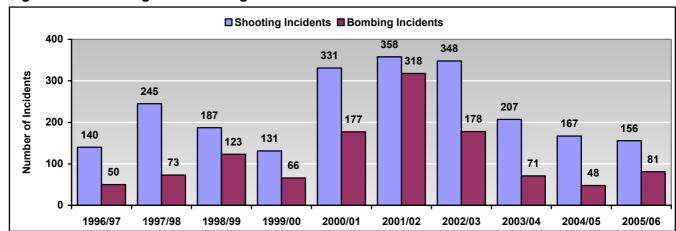


Figure 6.3: Shooting and Bombing Incidents 1996/97 – 2005/06

Table 6.4: Security-Related Incidents 1996/97 - 2005/06

	Shooting	Bombings ²		Incendiaries ³		
	Incidents ¹	Incidents Devices Used		Incidents	Devices Used	
1996/97	140	50	65	7	7	
1997/98	245	73	91	6	6	
1998/99	187	123	229	20	20	
1999/00	131	66	86	5	5	
2000/01	331	177	206	9	22	
2001/02	358	318	407	5	6	
2002/03	348	178	226	8	8	
2003/04	207	71	80	3	3	
2004/05	167	48	51	29	36	
2005/06	156	81	103	1	1	

¹ The following types of shooting incidents are included:

- Shots fired by terrorists
- Shots fired by the security forces
- Paramilitary-style attacks involving shootings
- Shots heard (and later confirmed)
- Other violent incidents where shots are fired (eg armed robbery)

² An individual bombing incident may involve one or more explosive devices. Incidents recorded include explosions and defusings (devices used). Incidents involving hoax devices, petrol bombings or incendiaries are excluded.

³ Incidents recorded include explosions and defusings (devices used).

Figure 6.5: Casualties as a Result of Paramilitary-style Shootings 1996/97 – 2005/06

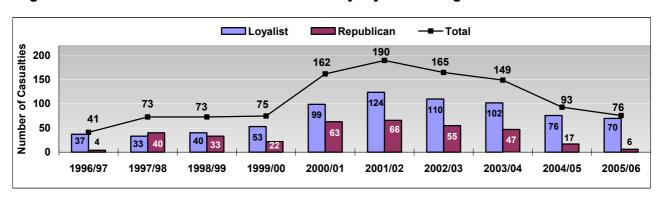


Figure 6.6: Casualties as a Result of Paramilitary-style Assaults 1996/97 – 2005/06

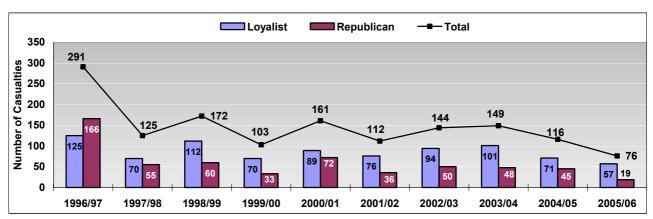


Table 6.7: Casualties as a Result of Paramilitary-style Attacks 1996/97 - 2005/06

	Shootings		Assaults			Total	
	Total	By Loyalist Groups	By Republican Groups	Total	By Loyalist Groups	By Republican Groups	Casualties (Shootings and Assaults)
1996/97	41	37	4	291	125	166	332
1997/98	73	33	40	125	70	55	198
1998/99	73	40	33	172	112	60	245
1999/00	75	53	22	103	70	33	178
2000/01	162	99	63	161	89	72	323
2001/02	190	124	66	112	76	36	302
2002/03	165	110	55	144	94	50	309
2003/04	149	102	47	149	101	48	298
2004/05	93	76	17	116	71	45	209
2005/06	76	70	6	76	57	19	152

Table 6.8: Firearms, Ammunition and Explosives Finds 1996/97 - 2005/06

, , , , , , , , , , , , , , , , , , , ,						
	Firearms	Ammunition (rounds)	Explosives (kgs)			
1996/97	102	12,043	2,462.6			
1997/98	97	9,984	661.7			
1998/99	104	13,416	778.4			
1999/00	110	12,414	240.4			
2000/01	134	12,970	98.9			
2001/02	96	9,241	96.2			
2002/03	129	18,549	19.9			
2003/04	148	19,017	92.1			
2004/05	81	23,822	26.5			
2005/06	365	112,748	35.0			

Table 6.9: Persons Charged¹ with Terrorist and Serious Public Order Offences 1996/97 – 2005/06

	Persons Charged
1996/97	591
1997/98	423
1998/99	441
1999/00	288
2000/01	273
2001/02	317
2002/03	359
2003/04	279
2004/05	242
2005/06	322

¹ Statistics refer to charges brought against a person after the original period of detention (including extensions). Any subsequent changes, additions, deletions to the original charges are not included.

Table 6.10: Parade Statistics 2005/06

	Loyalist ¹	Nationalist ²	Other	Total
Total parades	2,336	123	511	2,970
Legal parades	2,333	123	511	2,967
Illegal parades	3	0	0	3
Of the total:				
Parades re-routed	42	0	0	42
Parades with other conditions imposed	91	6	2	99
Parades at which disorder occurred	26	5	1	32
Parades banned	0	0	0	0

¹ 'Loyalist' parades include those organised by the Orange Order, the Royal Black Preceptory and the Apprentice Boys as well as band parades/contests or protest marches involving the loyalist community.

² 'Nationalist' parades includes parades organised by the Ancient Order of Hibernians, the Irish National Foresters as well as band parades/contests or protest marches involving the nationalist community.