

Making Northern Ireland Safer For Everyone Through Professional, Progressive Policing

Statistical Report No. 6

STATISTICS ON THE SECURITY SITUATION

1^{ST} APRIL 2006 – 31^{ST} MARCH 2007

A NATIONAL STATISTICS PUBLICATION

Central Statistics Branch, Operational Support Department Lisnasharragh, 42 Montgomery Road, Belfast, Northern Ireland, BT6 9LD Web: <u>www.psni.police.uk</u> Tel: 028 9065 0222 Fax: 028 9092 2998 Email: statistics@psni.police.uk

6. Statistics Relating to the Security Situation

Summary

Figure 6.1	Deaths Due to the Security Situation 1997/98 – 2006/07
Table 6.2	Deaths Due to the Security Situation 1997/98 – 2006/07
Figure 6.3	Shooting and Bombing Incidents 1997/98 – 2006/07
Table 6.4	Security-Related Incidents 1997/98 – 2006/07
Figure 6.5	Casualties as a Result of Paramilitary-style Shootings 1997/98 – 2006/07
Figure 6.6	Casualties as a Result of Paramilitary-style Assaults 1997/98 – 2006/07
Table 6.7	Casualties as a Result of Paramilitary-style Attacks 1997/98 – 2006/07
Table 6.8	Firearms, Ammunition and Explosives Finds 1997/98 – 2006/07
Table 6.9	Persons Charged with Terrorist and Serious Public Order Offences 1997/98 – 2006/07
Table 6.10	Parade Statistics 2006/07

A National Statistics Publication

National Statistics are produced to high professional standards set out in the National Statistics Code of Practice. They undergo regular quality assurance reviews to ensure they meet customer needs. They are produced free from any political interference.

6. Statistics Relating to the Security Situation

Summary

Deaths due to the Security Situation

• During 2006/07 there were four security related deaths, two fewer than in the previous year.

Security-Related Incidents

- The number of shooting incidents decreased by 62.8% from 156 in 2005/06 to 58 in 2006/07.
- There was a 75.3% decrease in the number of bombing incidents over the same period (from 81 in 2005/06 to 20 in 2006/07).
- There were 11 incendiary incidents during 2006/07 compared to one incendiary incident recorded in 2005/06.

Paramilitary-style Attacks

- During 2006/07 there were 74 casualties as a result of paramilitary-style attacks (i.e. both shootings and assaults), 78 fewer than in the previous year.
- Paramilitary-style **shootings** accounted for 26 casualties, 14 (53.8%) of which were attributed to loyalists and 12 (46.2%) to republicans.
- Paramilitary-style **assaults** accounted for the remaining 48 victims with 36 (75%) of such casualties attributed to loyalists and 12 (25%) attributed to republicans.
- In comparison with the previous year, the number of casualties of paramilitary-style shootings decreased by 50 (65.8%) and the number of casualties of paramilitary-style assaults decreased by 28 (36.8%).

Firearms, Ammunition and Explosives Finds

• There were 55 firearms and 5,086 rounds of ammunition found during 2006/07. In addition, 132.2kg of explosives were recovered during the year.

Persons Charged with Terrorist and Serious Public Order Offences

• A total of 185 persons were charged with such offences during 2006/07 compared with 322 during 2005/06.

Parade Statistics

- In total, there were 3,245 parades during 2006/07. Loyalist parades accounted for 2,480 (76.4%) of these while nationalist parades accounted for 174 (5.4%).
- Thirty-eight parades (1.2%) were re-routed during the year and conditions were imposed on a further 95 (2.9%).
- There were 14 parades (0.4%) at which disorder occurred.

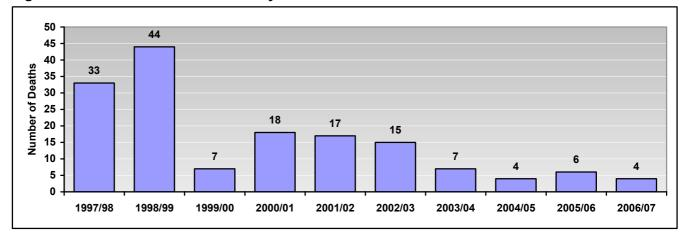


Figure 6.1: Deaths Due to the Security Situation 1997/98 – 2006/07

 Table 6.2: Deaths Due to the Security Situation 1997/98 – 2006/07

	Police	Police Reserve	Army	UDR/RIR ¹	Civilian	Totals
1997/98	3	1	0	0	29	33
1998/99	1	0	1	0	42	44
1999/00	0	0	0	0	7	7
2000/01	0	0	0	0	18	18
2001/02	0	0	0	0	17	17
2002/03	0	0	0	0	15	15
2003/04	0	0	0	0	7	7
2004/05	0	0	0	0	4	4
2005/06	0	0	0	0	6	6
2006/07	0	0	0	0	4	4

¹ Figures include Royal Irish Regiment (Home Service Battalions).

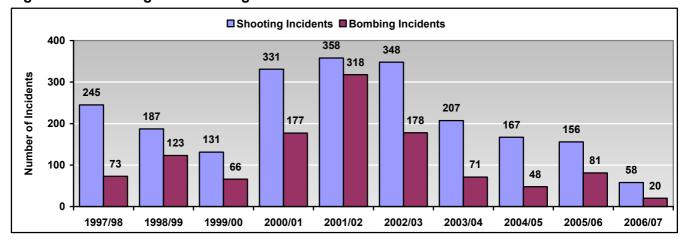


Figure 6.3: Shooting and Bombing Incidents 1997/98 – 2006/07

Table 6.4: Security-Related Incidents 1997/98 – 2006/07

	Shooting	Bom	bings ²	Incendiaries ³		
	Incidents ¹	Incidents Devices Used		Incidents	Devices Used	
1997/98	245	73	91	6	6	
1998/99	187	123	229	20	20	
1999/00	131	66	86	5	5	
2000/01	331	177	206	9	22	
2001/02	358	318	407	5	6	
2002/03	348	178	226	8	8	
2003/04	207	71	80	3	3	
2004/05	167	48	51	29	36	
2005/06	156	81	103	1	1	
2006/07	58	20	29	11	11	

¹ The following types of shooting incidents are included:

- Shots fired by terrorists
- Shots fired by the security forces
- Paramilitary-style attacks involving shootings
- Shots heard (and later confirmed)
- Other violent incidents where shots are fired (e.g. armed robbery)

² An individual bombing incident may involve one or more explosive devices. Incidents recorded include explosions and defusings (devices used). Incidents involving hoax devices, petrol bombings or incendiaries are excluded.

³ Incidents recorded include explosions and defusings (devices used).

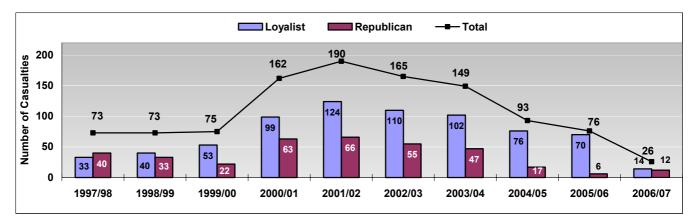


Figure 6.5: Casualties as a Result of Paramilitary-style Shootings 1997/98 – 2006/07

Figure 6.6: Casualties as a Result of Paramilitary-style Assaults 1997/98 - 2006/07

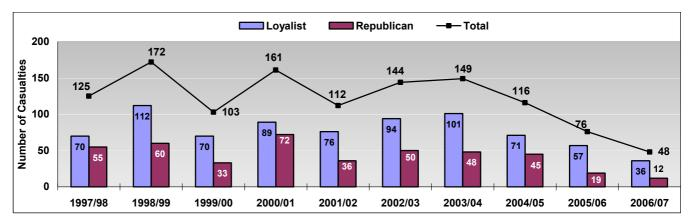


Table 6.7: Casualties as a Result of Paramilitary-style Attacks 1997/98 – 2006/07

		Shooting	IS	Assaults			Total	
	Total	By Loyalist Groups	By Republican Groups	Total	By Loyalist Groups	By Republican Groups	Casualties (Shootings and Assaults)	
1997/98	73	33	40	125	70	55	198	
1998/99	73	40	33	172	112	60	245	
1999/00	75	53	22	103	70	33	178	
2000/01	162	99	63	161	89	72	323	
2001/02	190	124	66	112	76	36	302	
2002/03	165	110	55	144	94	50	309	
2003/04	149	102	47	149	101	48	298	
2004/05	93	76	17	116	71	45	209	
2005/06	76	70	6	76	57	19	152	
2006/07	26	14	12	48	36	12	74	

	Firearms	AmmunitionFirearms(rounds)	
4007/00			(kgs)
1997/98	97	9,984	661.7
1998/99	104	13,416	778.4
1999/00	110	12,414	240.4
2000/01	134	12,970	98.9
2001/02	96	9,241	96.2
2002/03	129	18,549	19.9
2003/04	148	19,017	92.1
2004/05	81	23,822	26.5
2005/06	365	112,748	35.0
2006/07	55	5,086	132.2

Table 6.8: Firearms, Ammunition and Explosives Finds 1997/98 – 2006/07

Table 6.9: Persons Charged¹ with Terrorist and Serious Public Order Offences 1997/98 – 2006/07

	Persons Charged
1997/98	423
1998/99	441
1999/00	288
2000/01	273
2001/02	317
2002/03	359
2003/04	279
2004/05	242
2005/06	322
2006/07	185

¹ Statistics refer to charges brought against a person after the original period of detention (including extensions). Any subsequent changes, additions, deletions to the original charges are not included.

Table 6.10: Parade Statistics 2006/07

	Loyalist ¹	Nationalist ²	Other	Total
Total parades	2,480	174	591	3,245
Legal parades	2,475	170	591	3,236
Illegal parades	5	4	0	9
Of the total:				
Parades re-routed	38	0	0	38
Parades with other conditions imposed	90	5	0	95
Parades at which disorder occurred	12	2	0	14
Parades banned	0	0	0	0

¹ 'Loyalist' parades include those organised by the Orange Order, the Royal Black Preceptory and the Apprentice Boys as well as band parades/contests or protest marches involving the loyalist community.

² 'Nationalist' parades includes parades organised by the Ancient Order of Hibernians, the Irish National Foresters as well as band parades/contests or protest marches involving the nationalist community.