

Making Northern Ireland Safer For Everyone Through Professional, Progressive Policing

### **PSNI Statistics: Annual Statistical Report**

Statistical Report No. 5

## STATISTICS RELATING TO THE SECURITY SITUATION

1<sup>ST</sup> APRIL 2007 – 31<sup>ST</sup> MARCH 2008

#### **Central Statistics Branch, Operational Support Department**

Lisnasharragh, 42 Montgomery Road, Belfast, Northern Ireland, BT6 9LD Web: www.psni.police.uk

Tel: 028 9065 0222 ext 24135 Fax: 028 9092 2998 Email: statistics@psni.police.uk



# 5. Statistics Relating to the Security Situation

#### Summary

| -          |   |
|------------|---|
| Figure 5.1 | Deaths Due to the Security Situation<br>1998/99 – 2007/08   |
| Table 5.2  | Deaths Due to the Security Situation<br>1998/99 – 2007/08   |
| Figure 5.3 | Shooting and Bombing Incidents<br>1998/99 – 2007/08   |
| Table 5.4  | Security-Related Incidents<br>1998/99 – 2007/08   |
| Figure 5.5 | Casualties as a Result of Paramilitary-style<br>Shootings 1998/99 – 2007/08                       |
| Figure 5.6 | Casualties as a Result of Paramilitary-style<br>Assaults 1998/99 – 2007/08                        |
| Table 5.7  | Casualties as a Result of Paramilitary-style<br>Attacks 1998/99 – 2007/08                         |
| Table 5.8  | Firearms, Ammunition and Explosives Finds 1998/99 – 2007/08                                       |
| Table 5.9  | Persons Arrested under Section 41 of the Terrorism Act and subsequently Charged 2001/02 – 2007/08 |
| Table 5.10 | Parade Statistics 2007/08   |

Data Quality: The PSNI's statistics on the security situation are collated by the PSNI's Central Statistics Branch. These statistics are National Statistics and are produced to high professional standards as set out in the National Statistics Code of Practice.

#### **A National Statistics Publication**

National Statistics are produced to high professional standards set out in the National Statistics Code of Practice. They undergo regular quality assurance reviews to ensure they meet customer needs. They are produced free from any political interference.

#### 5. Statistics Relating to the Security Situation

#### Summary

#### **Deaths due to the Security Situation**

• During 2007/08 there was one security related death, three fewer than in the previous year.

#### **Security-Related Incidents**

- The number of shooting incidents decreased by 27.6% from 58 in 2006/07 to 42 in 2007/08.
- There were 23 bombing incidents in 2007/08 compared with 20 in 2006/07.
- There were no incendiary incidents recorded during 2007/08 compared with eleven incendiary incidents recorded in 2006/07.

#### **Paramilitary-style Attacks**

- During 2007/08 there were 52 casualties as a result of paramilitary-style attacks (i.e. both shootings and assaults), 22 fewer than in the previous year.
- Paramilitary-style **shootings** accounted for 7 casualties, 2 of which were attributed to loyalists and 5 to republicans.
- Paramilitary-style **assaults** accounted for the remaining 45 victims with 35 of such casualties attributed to loyalists and 10 attributed to republicans.
- In comparison with the previous year, the number of casualties of paramilitary-style shootings decreased by 19 (73.1%) and the number of casualties of paramilitary-style assaults decreased by 3 (6.3%).

#### Firearms, Ammunition and Explosives Finds

• There were 62 firearms and 22,010 rounds of ammunition found during 2007/08. In addition, 208.4kg of explosives were recovered during the year of which 207.0 kg was recovered in a find in the Craigavon area in August 2007.

#### Persons Arrested under Section 41 of the Terrorism Act and subsequently Charged

• A total of 34 persons were arrested under section 41 of the Terrorism Act and subsequently charged during 2007/08 compared with 57 during 2006/07.

#### **Parade Statistics**

- In total, there were 2,951 parades during 2007/08. Loyalist parades accounted for 2,318 (78.5%) of these while nationalist parades accounted for 179 (6.1%).
- Fifty-four parades (1.8%) were re-routed during the year and conditions were imposed on a further 71 (2.4%).
- There were 9 parades (0.3%) at which disorder occurred.

Figure 5.1: Deaths Due to the Security Situation 1998/99 – 2007/08

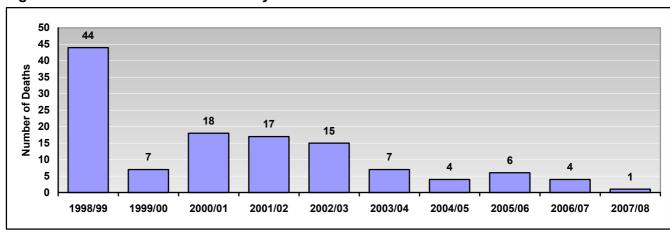


Table 5.2: Deaths Due to the Security Situation 1998/99 – 2007/08

|         | Police  | Police<br>Reserve | Army                                    | RIR | Civilian | Totals |
|---------|---------|-------------------|---|-----|----------|--------|
| 1998/99 | 1 01106 | \(\test{C}\)      | 4 1 1 1 1 1 1 1 1 1 1 1 1 1 1 1 1 1 1 1 | 0   | 42       | 44     |
|         | '       | U                 | '                                       | U   | 42       | 44     |
| 1999/00 | 0       | 0                 | 0                                       | 0   | 7        | 7      |
| 2000/01 | 0       | 0                 | 0                                       | 0   | 18       | 18     |
| 2001/02 | 0       | 0                 | 0                                       | 0   | 17       | 17     |
| 2002/03 | 0       | 0                 | 0                                       | 0   | 15       | 15     |
| 2003/04 | 0       | 0                 | 0                                       | 0   | 7        | 7      |
| 2004/05 | 0       | 0                 | 0                                       | 0   | 4        | 4      |
| 2005/06 | 0       | 0                 | 0                                       | 0   | 6        | 6      |
| 2006/07 | 0       | 0                 | 0                                       | 0   | 4        | 4      |
| 2007/08 | 0       | 0                 | 0                                       | 0   | 1        | 1      |

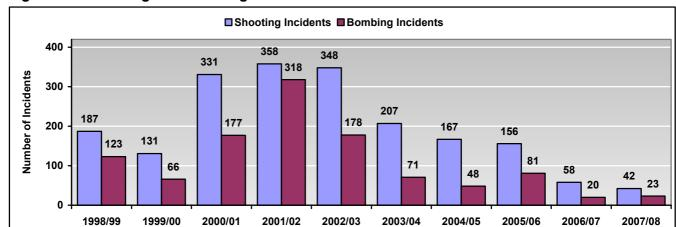


Figure 5.3: Shooting and Bombing Incidents 1998/99 – 2007/08

Table 5.4: Security-Related Incidents 1998/99 - 2007/08

|         | Shooting               | Bombings <sup>2</sup> |              | Incendiaries <sup>3</sup> |              |  |
|---------|------------------------|-----------------------|--------------|---------------------------|--------------|--|
|         | Incidents <sup>1</sup> | Incidents             | Devices Used | Incidents                 | Devices Used |  |
| 1998/99 | 187                    | 123                   | 229          | 20                        | 20           |  |
| 1999/00 | 131                    | 66                    | 86           | 5                         | 5            |  |
| 2000/01 | 331                    | 177                   | 206          | 9                         | 22           |  |
| 2001/02 | 358                    | 318                   | 407          | 5                         | 6            |  |
| 2002/03 | 348                    | 178                   | 226          | 8                         | 8            |  |
| 2003/04 | 207                    | 71                    | 80           | 3                         | 3            |  |
| 2004/05 | 167                    | 48                    | 51           | 29                        | 36           |  |
| 2005/06 | 156                    | 81                    | 103          | 1                         | 1            |  |
| 2006/07 | 58                     | 20                    | 29           | 11                        | 11           |  |
| 2007/08 | 42                     | 23                    | 24           | 0                         | 0            |  |

<sup>&</sup>lt;sup>1</sup> The following types of shooting incidents are included:

- Shots fired by terrorists
- Shots fired by the security forces
- Paramilitary-style attacks involving shootings
- Shots heard (and later confirmed)
- Other violent incidents where shots are fired (e.g. armed robbery)

<sup>&</sup>lt;sup>2</sup> An individual bombing incident may involve one or more explosive devices. Incidents recorded include explosions and defusings (devices used). Incidents involving hoax devices, petrol bombings or incendiaries are excluded.

<sup>&</sup>lt;sup>3</sup> Incidents recorded include explosions and defusings (devices used).

Figure 5.5: Casualties as a Result of Paramilitary-style Shootings 1998/99 – 2007/08

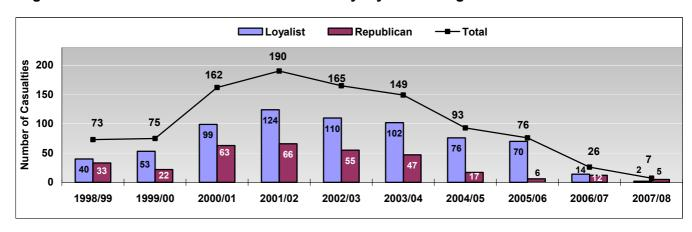


Figure 5.6: Casualties as a Result of Paramilitary-style Assaults 1998/99 – 2007/08

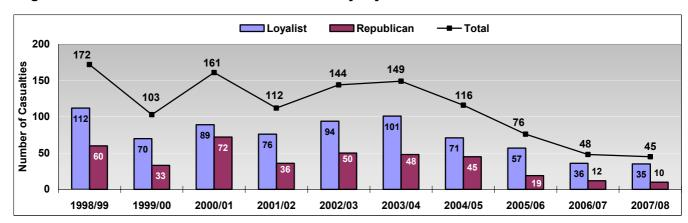


Table 5.7: Casualties as a Result of Paramilitary-style Attacks 1998/99 - 2007/08

|         |       | Shootings                |                            |       | Assault                  | Total                      |   |
|---------|-------|--------------------------|----------------------------|-------|--------------------------|----------------------------|---|
|         | Total | By<br>Loyalist<br>Groups | By<br>Republican<br>Groups | Total | By<br>Loyalist<br>Groups | By<br>Republican<br>Groups | Casualties<br>(Shootings<br>and Assaults) |
| 1998/99 | 73    | 40                       | 33                         | 172   | 112                      | 60                         | 245                                       |
| 1999/00 | 75    | 53                       | 22                         | 103   | 70                       | 33                         | 178                                       |
| 2000/01 | 162   | 99                       | 63                         | 161   | 89                       | 72                         | 323                                       |
| 2001/02 | 190   | 124                      | 66                         | 112   | 76                       | 36                         | 302                                       |
| 2002/03 | 165   | 110                      | 55                         | 144   | 94                       | 50                         | 309                                       |
| 2003/04 | 149   | 102                      | 47                         | 149   | 101                      | 48                         | 298                                       |
| 2004/05 | 93    | 76                       | 17                         | 116   | 71                       | 45                         | 209                                       |
| 2005/06 | 76    | 70                       | 6                          | 76    | 57                       | 19                         | 152                                       |
| 2006/07 | 26    | 14                       | 12                         | 48    | 36                       | 12                         | 74  |
| 2007/08 | 7     | 2                        | 5                          | 45    | 35                       | 10                         | 52  |

Table 5.8: Firearms, Ammunition and Explosives Finds 1998/99 - 2007/08

|         | Firearms | Ammunition (rounds) | Explosives (kgs) |
|---------|----------|---------------------|------------------|
| 1998/99 | 104      | 13,416              | 778.4            |
| 1999/00 | 110      | 12,414              | 240.4            |
| 2000/01 | 134      | 12,970              | 98.9             |
| 2001/02 | 96       | 9,241               | 96.2             |
| 2002/03 | 129      | 18,549              | 19.9             |
| 2003/04 | 148      | 19,017              | 92.1             |
| 2004/05 | 81       | 23,822              | 26.5             |
| 2005/06 | 365      | 112,748             | 35.0             |
| 2006/07 | 55       | 5,086               | 132.2            |
| 2007/08 | 62       | 22,010              | 208.4            |

Table 5.9: Persons Arrested under Section 41 of the Terrorism Act and subsequently Charged 2001/02 – 2007/08

|         | Persons Charged <sup>1</sup> |
|---------|------------------------------|
| 2001/02 | 62                           |
| 2002/03 | 97                           |
| 2003/04 | 102                          |
| 2004/05 | 77                           |
| 2005/06 | 72                           |
| 2006/07 | 57                           |
| 2007/08 | 34                           |

Statistics refer to charges brought against a person after the original period of detention (including extensions). Any subsequent changes, additions, deletions to the original charges are not included.
Please note that this table previously contained an aggregate total of (a) the number of persons charged after having

Table 5.10: Parade Statistics 2007/08

|                                       | Loyalist <sup>1</sup> | Nationalist <sup>2</sup> | Other | Total |
|---------------------------------------|-----------------------|--------------------------|-------|-------|
| Total parades                         | 2318                  | 179                      | 454   | 2951  |
| Legal parades                         | 2317                  | 176                      | 454   | 2947  |
| Illegal parades                       | 1                     | 3                        | 0     | 4     |
| Of the total:                         |                       |                          |       |       |
| Parades re-routed                     | 52                    | 1                        | 1     | 54    |
| Parades with other conditions imposed | 61                    | 9                        | 1     | 71    |
| Parades at which disorder occurred    | 8                     | 1                        | 0     | 9     |

<sup>&</sup>lt;sup>1</sup> 'Loyalist' parades include those organised by the Orange Order, the Royal Black Preceptory and the Apprentice Boys as well as band parades/contests or protest marches involving the loyalist community.

<sup>&</sup>lt;sup>2</sup> Please note that this table previously contained an aggregate total of (a) the number of persons charged after having been arrested under section 41 of the Terrorism Act and (b) the number of persons charged with serious public order offences. Central Statistics Unit no longer collate statistics on persons charged with serious public order offences and therefore we have presented figures on persons arrested and subsequently charged under section 41 of the Terrorism Act backdated to 2001/02 to enable valid comparisons to be made.

<sup>&</sup>lt;sup>2</sup> 'Nationalist' parades includes parades organised by the Ancient Order of Hibernians, the Irish National Foresters as well as band parades/contests or protest marches involving the nationalist community.