

Making Northern Ireland Safer For Everyone Through Professional, Progressive Policing

# POLICE SERVICE OF NORTHERN IRELAND Stop and Search Statistics 2009/10

1 April 2009 to 31 March 2010

### NOT PROTECTIVELY MARKED

#### TABLE OF CONTENTS

#### PACE/ Terrorism Act/ Justice and Security Act - Stop and Search Statistics

Number of persons stopped and searched/questioned by each legislative power: 2008/09 - 2009/10	Page 4
Number of persons stopped and searched/questioned by each legislative power by Area and District: 2009/10	Page 5
Frequency of use of each legislation : 2008/09 - 2009/10	Page 7
Number of persons stopped and searched under PACE by reason for search by Area and District: 2009/10	Page 9

\* those persons stopped and searched/questioned under a combination of legislative powers will be included in the two relevant tables (i.e. there will be some duplication)

#### Key Statistics - 1st April 2009 to 31st March 2010

• Between 1st April 2009 and 31st March 2010, 53,855 persons were stopped and searched/questioned. This is an increase of 23,808 (79.2%) on 2008/09.

The number of people stopped and searched under PACE was 19.9% higher in 2009/10 (23,990) compared with 2008/09 (20,011).

There were three-times as many people stopped and searched under Section 44 of TAct in 2009/10 (28,770) compared with 2008/09 (9,548).

• Under the Justice and Security Act, 5,285 people were stopped and questioned under JSA Section 21 and 621 people were stopped and searched under JSA Section 24.

Data Quality: These figures are derived from the PACE 1/TA stop and search form that is completed by police officers. Local Police Districts capture the information from the forms in a spreadsheet and forward this to Central Statistics Unit on a quarterly basis. CSU ensures all returns are forwarded and performs a range of validation checks

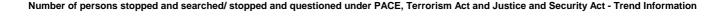
# Section 1: Persons Stopped and Searched

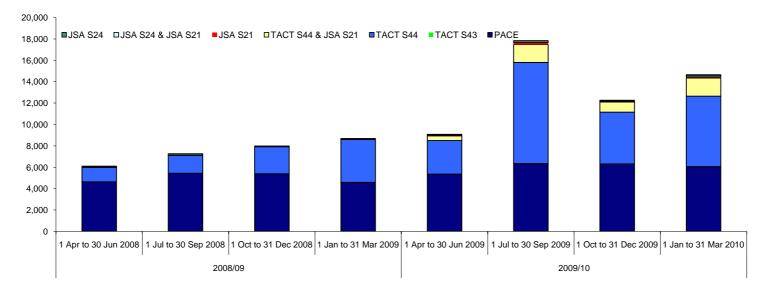
This section highlights the numbers of persons stopped and searched/questioned by each legislative power (or combination of powers)

Number of persons stopped and searched/questioned by each legislation used
--

		200	8/09			2009/10				
	1 Apr to 30	1 Jul to 30	1 Oct to 31	1 Jan to 31	2008/09	1 Apr to 30	1 Jul to 30	1 Oct to 31		2009/10
	Jun 2008	Sep 2008	Dec 2008	Mar 2009	Total	Jun 2009	Sep 2009	Dec 2009	Mar 2010	Total
Number of persons stopped and searched under PACE	4,626	5,437	5,380	4,568	20,011	5,346	6,312	6,286	6,046	23,990
Number of persons stopped and searched under TACT S43	16	9	13	18	56	15	34	27	21	97
Number of persons stopped and searched under TACT S44	1,341	1,657	2,524	4,006	9,528	3,143	9,460	4,841	6,586	24,030
Number of persons stopped and searched/questioned under TACTS44 and JSA Section 21	-	-	-	20	20	428	1,676	945	1,691	4,740
Number of persons stopped and questioned under JSA Section 21	14	13	14	19	60	56	184	54	83	377
Number of persons stopped and searched/questioned under JSA Section 24 and JSA Section 21	14	18	-	-	32	10	14	28	116	168
Number of persons stopped and searched under JSA Section 24	95	136	55	54	340	86	165	90	112	453
Total Persons stopped and searched/questioned*	6,106	7,270	7,986	8,685	30,047	9,084	17,845	12,271	14,655	53,855

\* The above table presents the number of stop and search/questions by each legislation including those stop and searches which have used multiple legislations e.g. TACT S44 and JSA S21.





## NOT PROTECTIVELY MARKED

	Number o	f persons stopp	ed and searche	d/questioned by	y each legislativ	/e power: 1st Ap	ril 2009 - 31st N	larch 2010	
	PACE	TACT S43	TACT S44	TACT S44 & JSA S21	JSA S21	JSA S24 & JSA S21	JSA S24	TOTAL PERSONS*	
North Belfast	1,621	4	536	267	10	7	17	2,462	North Belfast
West Belfast	1,306	6	861	395	7	33	48	2,656	West Belfast
A District Total	2,927	10	1,397	662	17	40	65	5,118	A District Total
East Belfast	821	7	721	2,118	5	1	1	3,674	East Belfast
South Belfast	2,849	12	878	1,691	6	2	19	5,457	South Belfast
B District Total	3,670	19	1,599	3,809	11	3	20	9,131	B District Total
Ards	507	0	121	1	8	0	2	639	Ards
Castlereagh	281	0	151	1	63	0	0	496	Castlereagh
Down	722	1	747	4	53	2	13	1,542	Down
North Down	802	1	704	1	27	0	5	1,540	North Down
C District Total	2,312	2	1,723	7	151	2	20	4,217	C District Total
Antrim	1,138	3	541	93	6	0	11	1,792	Antrim
Carrickfergus	415	0	384	0	0	0	0	799	Carrickfergus
Lisburn	1,905	0	2,296	0	10	0	38	4,249	Lisburn
Newtownabbey	1,054	1	962	0	1	0	3	2,021	Newtownabbey
D District Total	4,512	4	4,183	93	17	0	52	8,861	D District Total
Armagh	420	28	814	14	3	0	19	1,298	Armagh
Banbridge	188	0	227	0	2	0	1	418	Banbridge
Craigavon	1,106	6	1,192	13	33	11	2	2,363	Craigavon
Newry and Mourne	677	4	773	2	5	0	24	1,485	Newry and Mourn
E District Total	2,391	38	3,006	29	43	11	46	5,564	E District Total
Cookstown	587	1	334	0	1	0	25	948	Cookstown
Dungannon	490	1	657	0	5	0	18	1,171	Dungannon
Fermanagh	534	3	846	20	2	0	1	1,406	Fermanagh
Omagh	776	0	213	24	26	0	7	1,046	Omagh
F District Total	2,387	5	2,050	44	34	0	51	4,571	F District Total
Foyle	637	2	3,626	6	14	0	21	4,306	Foyle
Limavady	1,035	0	1,411	0	0	0	0	2,446	Limavady
Magherafelt	271	4	739	84	2	0	24	1,124	Magherafelt
Strabane	401	3	3,632	2	23	0	29	4,090	Strabane
G District Total	2,344	9	9,408	92	39	0	74	11,966	G District Total
Ballymena	1,494	5	295	4	11	88	23	1,920	Ballymena
Ballymoney	200	2	42	0	6	0	21	271	Ballymoney
Coleraine	1,106	0	209	0	42	2	73	1,432	Coleraine
arne	443	2	65	0	1	22	1	534	Larne
Moyle	204	1	53	0	5	0	7	270	Moyle
H District Total	3,447	10	664	4	65	112	125	4,427	H District Total
NI Overall	23,990	97	24,030	4,740	377	168	453	53,855	NI Overall

#### Number of persons stopped and searched/questioned by each legislative power: 1st April 2009 - 31st March 2010

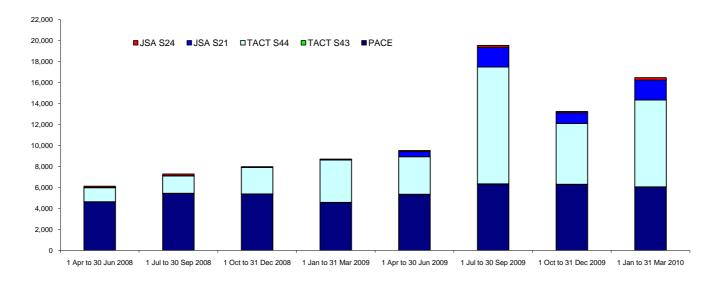
# Section 2: Frequency of Use of Each Legislative Power

This section highlights the number of times each legislative power was used. Note: As a person can be stopped and searched/ questioned under a combination of Terrorism Act and Justice & Security Act legislative powers, there will be some duplication in the following table. (i.e. these individuals are included in Terrorism Act statistics **and** Justice and Security Act statistics)

			2008/09			2009/10				
	1 Apr to 30 Jun 2008	1 Jul to 30 Sep 2008		1 Jan to 31 Mar 2009	2008/09 Total	1 Apr to 30 Jun 2009		1 Oct to 31 Dec 2009		2009/10 Total
Number of persons stopped and searched under PACE	4,626	5,437	5,380	4,568	20,011	5,346	6,312	6,286	6,046	23,990
Number of persons stopped and searched under TACT S43	16	9	13	18	56	15	34	27	21	97
Number of persons stopped and searched under TACT S44	1,341	1,657	2,524	4,026	9,548	3,571	11,136	5,786	8,277	28,770
Number of persons stopped and questioned under JSA Section 21	28	31	14	39	112	494	1,874	1,027	1,890	5,285
Number of persons stopped and searched under JSA Section 24	109	154	55	54	372	96	179	118	228	621
Total Stop and Search/Questions*	6,120	7,288	7,986	8,705	30,099	9,522	19,535	13,244	16,462	58,763

#### Number of stop and search/questions under PACE, Terrorism Act and Justice and Security Act - Trend Information

\* Please note that this is not the total number of persons stopped and searched/questioned as a stop and search/question can be carried out under two different legislations e.g. TACT S44 and JSAS21



#### Frequency of use of PACE, Terrorism Act and Justice and Security Act powers - Trend Information

Section 3: PACE Stop and Searches

## NOT PROTECTIVELY MARKED

Number of persons stopped and searched under PACE by reason for search by Area - 1 April 2009 to 31 March 2010									
	Stolen property	Drugs	Firearms etc	Offensive weapon	Going equipped	Others	Not specified	TOTAL PERSONS*	
North Belfast	138	807	25	187	371	139	0	1,621	North Belfast
West Belfast	112	564	50	135	414	140	2	1,306	West Belfast
A District Total	250	1,371	75	322	785	279	2	2,927	A District Total
East Belfast	126	246	13	97	279	140	0	821	East Belfast
South Belfast	474	1,023	19	240	723	541	0	2,849	South Belfast
B District Total	600	1,269	32	337	1,002	681	0	3,670	B District Total
Ards	60	201	6	62	74	92	53	507	Ards
Castlereagh	29	119	10	8	79	26	23	281	Castlereagh
Down	80	393	26	21	116	87	12	722	Down
North Down	67	370	5	42	164	154	27	802	North Down
C District Total	236	1,083	47	133	433	359	115	2,312	C District Total
Antrim	86	687	13	92	123	153	0	1,138	Antrim
Carrickfergus	35	209	3	30	78	67	0	415	Carrickfergus
Lisburn	280	871	22	58	525	297	0	1,905	Lisburn
Newtownabbey	99	446	8	156	205	168	0	1,054	Newtownabbey
D District Total	500	2,213	46	336	931	685	0	4,512	D District Total
Armagh	41	178	7	4	58	121	21	420	Armagh
Banbridge	8	111	5	9	25	34	1	188	Banbridge
Craigavon	113	643	24	99	145	89	37	1,106	Craigavon
Newry and Mourne	71	353	15	31	60	174	1	677	Newry and Mourne
E District Total	233	1,285	51	143	288	418	60	2,391	E District Total
Cookstown	24	490	0	44	12	17	0	587	Cookstown
Dungannon	31	257	9	31	37	16	116	490	Dungannon
Fermanagh	48	208	7	13	32	84	145	534	Fermanagh
Omagh	71	615	5	17	43	33	5	776	Omagh
F District Total	174	1,570	21	105	124	150	266	2,387	F District Total
Foyle	87	333	15	39	60	132	0	637	Foyle
Limavady	88	715	4	38	149	69	0	1,035	Limavady
Magherafelt	10	197	2	11	18	33	1	271	Magherafelt
Strabane	64	201	1	7	53	80	0	401	Strabane
G District Total	249	1,446	22	95	280	314	1	2,344	G District Total
Ballymena	190	900	27	74	126	187	0	1,494	Ballymena
Ballymoney	27	58	10	9	21	78	3	200	Ballymoney
Coleraine	87	635	3	123	75	185	23	1,106	Coleraine
Larne	31	224	10	22	74	107	0	443	Larne
Moyle	27	109	0	6	29	36	4	204	Moyle
H District Total	362	1,926	50	234	325	593	30	3,447	H District Total
NI Overall	2,604	12,163	344	1,705	4,168	3,479	474	23,990	NI Overall

#### Number of persons stopped and searched under PACE by reason for search by Area - 1 April 2009 to 31 March 2010

\*Note: As a person can be stopped/ searched for more than one reason, the number of stop/ searches by reason does not sum to the total number of persons stopped/searched